# **Push Mounts and Assemblies**



## specifications

Fasteners for automotive wire harnesses shall provide fifty pounds of pull-out force with no more than  $45^\circ$  maximum rotation of the installed bundle. When installed in the panel, the fastening method shall firmly retain a minimum wire gauge of 12 AWG within  $\pm$  10mm (.394") of the initial installation point. The mounts shall require no more than 14 pounds of insertion force. Mounts with wider cable tie slot capability may have a proportionately higher insertion and pull-out capability. Mounts shall be self-tensioning to prevent rattles and degradation of the mount over the life of the vehicle. The material for the mounts and the cable ties shall be heat stabilized Nylon 6.6, black. Application temperature range shall be -60°C to  $115^\circ$ C (- $76^\circ$ F to  $239^\circ$ F).



## technical information

Material:	Heat Stabilized Nylon 6.6								
Flammability:	Meets UL94 V-2, passes FMVSS 302								
Color:	Black								
Application temperature range:	-60°C to 115°C (-76°F to 239°F) continuous								
Chemical resistance at 21°C (70°F):	Excellent resistance to common transportation fluids including: ethylene glycol, gasoline, jet fuel, hydraulic fluid, transmission fluids and 10% sodium chloride solution								
Insertion force:	14 pounds maximum*								
Environmental compliance:	Meets 2000/53/EC ELV and 2002/95/EC RoHS standards and all industry standards for hazardous material content								
*Incortion force for PLIM 005 is 20 pour	ndo at naminal hala siza								

\*Insertion force for PUM-925 is 30 pounds at nominal hole size.

## key features and benefits

Unique alternating barb design	Provides increased retention and lower insertion force, reducing operator fatigue and improving productivity
Umbrella fir tree design	Locks securely into position and can be rotated 360 degrees, giving you a wider application range than fixed barb designs; also seals against dust and moisture
Exclusive contoured anvil head	Firmly retains a minimum wire gauge of 12 AWG (2mm $\emptyset$ ) within $\pm$ 10mm (.394") of the initial installation point, providing a low profile design
Assemblies with PLT cable ties	Provide routing and anchoring for wire harnesses, significantly reducing harness assembly time
Production Parts Approval Process (PPAP), 3-D, and International Materials Data Sheet (IMDS) capability	Meets the needs of Verband der Automobilindustrie (VDA) and Automotive Industry Action Group (AIAG) compliant documentation, allowing parts to be listed to IMDS site ID

# applications

PANDUIT push mounts with umbrellas and push mount assemblies are a reliable and cost effective solution for securing wire harnesses in the automotive, marine, white goods, heavy equipment and mass transit-rail markets. Designed for 4.6mm to 10.0mm through holes and variable panel thicknesses, the push mounts insert easily and exceed

manufacturers' requirements for primary anchors of wire harnesses. The *PANDUIT* push mounts with umbrellas are compatible with all standard *PAN-TY®* Cable Ties up to the standard 50 pound loop tensile ties. The PUM-925-M30 mount has expanded slot capability which allows the use of the 120 pound loop tensile Light-Heavy cable ties.

#### Push Mounts with Umbrella

4.6mm - 4.9mm (.18" - .19") panel hole

diameter range: PUM-049-M30

6.3mm - 7.1mm (.25" - .28") panel hole

diameter range: PUM-071-M30

9.0mm - 10.0mm (.35" - .40") panel hole

diameter range: PUM-100-M30

8.8mm – 9.3mm (.34" – .36") panel hole

diameter range: PUM-925-M30

# Push Mount Assemblies with Pan-Ty® Cable Ties

4.6mm – 4.9mm (.18" – .19") panel hole

diameter range: PUM-049-2S-D30

6.3mm - 7.1mm (.25" - .28") panel hole

diameter range: PUM-071-2S-D30

9.0mm – 10.0mm (.35" – .40") panel hole diameter range:

PUM-100-2S-D30

8.8mm – 9.3mm (.34" – .36") panel hole diameter range:

*e:* PUM-925-3H-T30

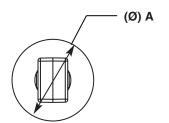
### Push Mount Assembly with Dome-Top® Barb Ty Cable Tie

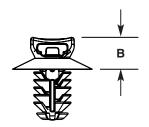
6.3mm - 7.1mm (.25" - .28") panel hole

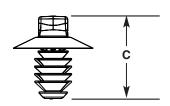
diameter range: PUM-071-B2S-D30

### Push Mounts with Umbrella

Used With		Footprint (Ø)  Panel to Top of Mount B		Overall Height C		Hole Size Range		Panel Thickness Range		Std. Pkg.	Bulk Pkg.	
Part Number Cable Ties	In. (mm)	ln.	mm	ln.	mm	ln.	mm	ln.	mm	Qty.	Qty.	
PUM-049-M30	Miniature, Intermediate, Standard	.67 (17)	.26	6.6	.54	13.8	.18 – .19	4.6 – 4.9	.03 – .19	.7 – 3.0	1000	5000
PUM-071-M30		.67 (17)	.26	6.6	.67	16.9	.25 – .28	6.3 – 7.1	.03 – .28	.8 – 7.0	1000	5000
PUM-100-M30		.64 (16)	.26	6.6	.67	16.9	.35 – .40	9.0 – 10.0	.03 – .28	.8 – 7.0	1000	5000
PUM-925-M30	Miniature, Intermediate, Standard, Light-Heavy	.77 (20)	.30	7.6	1.05	26.7	.34 – .36	8.8 – 9.3	.04 – .62	1.0 – 16.0	1000	5000







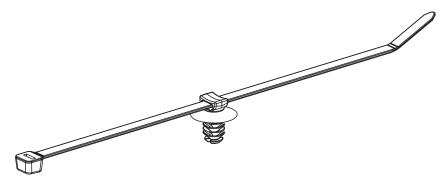
### Push Mount Assemblies

	Footprint	Diameter		Panel to Top		Overall Height		Hole Size Range		Panel Thickness Range		Std. Pkg.	Bulk. Pkg.
Part Number	In. (mm)	ln.	mm	ln.	mm	ln.	mm	ln.	mm	ln.	mm	Qty.	Qty.
PUM-049-2S-D30*	.67 (17)	1.88	48	.26	6.6	.54	13.8	.18 – .19	4.6 – 4.9	.03 – .19	.7 – 3.0	500	500
PUM-071-2S-D30*	.67 (17)	1.88	48	.26	6.6	.67	16.9	.25 – .28	6.3 – 7.1	.03 – .28	.8 – 7.0	500	500
PUM-100-2S-D30*	.64 (16)	1.88	48	.26	6.6	.67	16.9	.35 – .40	9.0 - 10.0	.03 – .28	.8 – 7.0	500	500
PUM-925-3H-T30**	.77 (20)	3.00	76	.30	7.6	1.05	26.7	.34 – .36	8.8 – 9.3	.04 – .62	1.0 – 16.0	200	200
PUM-071-B2S-D30***	.67 (17)	2.00	51	.26	6.6	.67	16.9	.25 – .28	6.3 – 7.1	.03 – .28	.8 – 7.0	500	500

<sup>\*</sup>PLT2S cable tie included in assembly. This cable tie is manufactured with heat stabilized, black Nylon 6.6 and is approved for continuous use from -60°C to 115°C (-76°F to 239°F).

<sup>(-76°</sup>F to 239°F).

\*\*\*BT2S cable tie included in assembly. This cable tie is manufactured with heat stabilized, black Nylon 6.6 and is approved for continuous use from -60°C to 115°C (-76°F to 239°F).



#### WORLDWIDE SUBSIDIARIES AND SALES OFFICES

PANDUIT CANADA Markham, Ontario cs-cdn@panduit.com Phone: 800.777.3300

PANDUIT EUROPE LTD. London, UK cs-emea@panduit.com Phone: 44.20.8601.7200 PANDUIT SINGAPORE PTE. LTD. Republic of Singapore cs-ap@panduit.com Phone: 65.6305.7575

PANDUIT JAPAN Tokyo, Japan cs-japan@panduit.com Phone: 81.3.3767.7011

PANDUIT LATIN AMERICA Jalisco, Mexico cs-la@panduit.com Phone: 52.333.777.6000

PANDUIT AUSTRALIA PTY. LTD. Victoria, Australia cs-aus@panduit.com

For a copy of PANDUIT product warranties, log on to www.panduit.com/warranty



<sup>\*\*</sup>PLT3H cable tie included in assembly. This cable tie is manufactured with heat stabilized, black Nylon 6.6 and is approved for continuous use from -60°C to 115°C