

# Heavy Duty Safety Switch Type VBII, 400 Amp, Type 4/4X (Stainless Steel)

#### Standards and Ratings

- UL Listed under file #E4776
- Meets UL98 for switches and UL 50 for enclosures
- Meets NEMA Standard KS-1 for enclosed switches
- Meets NEC wire bending space requirements
- Rated 10,000 AIC as standard or 200,000 AIC when protected by Class R, T or J fuses rated 400 amp maximum
- 12X overload current rating exceeds 10X industry standard

Suitable for use as service entrance equipment

#### **Features**

- Quick-make and break switching action
- Visible blade design
- Highly visible ON/OFF indication
- Modular design allows quick and easy replacement of parts
- Front removable lugs which can easily be converted to copper body or compression type lugs
- Defeatable dual cover interlock

#### **General Information**

Catalog Number	Volts	Description	Shipping Weight (lbs.)
HNF265S	600	2 Pole, 2 Wire, Non-Fusible	113
HNF365S	600	3 Pole, 3 Wire, Non-Fusible	118

#### Horsepower Ratings 123 - 600 Volts

Catalog	3 Phase,	480V AC	3 Phase,	600V AC	600V		
Number	Std	Max	Std	Max	DC		
HNF265S	_	_	_	_	50		
HNF365S <sup>4</sup>	_	250	_	350	_		

#### Accessories

Catalog Number	Description
HA165678	One Normally Open and Closed Auxiliary Switches
HA265678	Two Normally Open and Closed Auxiliary Switches
HA365678	Low Voltage Auxiliary Switch
HG656	Equipment Ground Lug Kit
HG2656	Isolated Equipment Ground Lug Kit
HN656	Standard and 200% Neutral Kit
HLC65678	Copper Lug Kit (1 lug per kit)
HCL65	Compression Lug Mounting Kit (1 kit/pole required allows (1) lug/Ø)

#### **Mechanical Lug Wire Ranges**

Description	Wire Range
Line, Load	1/0 AWG - 750 Kcmil or (2) 1/0 AWG - 250 Kcmil
Standard and 200% Neutral Ground	(2) #6 AWG - 250 Kcmil
Standard and 200% Neutral	(2) 1/0 AWG - 750 Kcmil

<sup>1</sup> Dual horsepower ratings: Std - applies when non-time delay fuses are installed. Max - applies when time-delay fuses are installed.

# Product Specification Sheet HD400.8

Answers for industry.

**SIEMENS** 

<sup>&</sup>lt;sup>2</sup> Also rated 125HP on 3Ø, 240V AC systems.

<sup>&</sup>lt;sup>3</sup> Horsepower ratings listed also apply to Design E motors with no derating.

<sup>4</sup> Rated 50HP on 250V DC systems.

## Product Specification Sheet #HD400.8 (page 2 of 2)

#### **Replacement Parts**

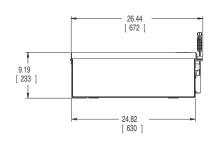
Catalog Number	Description
HNB656 <sup>1 2</sup>	Non-Fusible Replacement Base
HH65678S	Replacement Handle/Handle Guard
HL65678 <sup>2</sup>	Replacement Lug (1 lug per kit)
HM65	Replacement Mechanism
3	Replacement Door

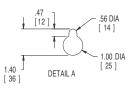
- <sup>1</sup> Replacement Base contains one pole.
- <sup>2</sup> Lugs are not provided on Line and Load Replacement Base Assemblies. Order Lug Kit.
- 3 Place "DOOR" at the end of the switch catalog number.
- 4 If compression lugs are used, order compression lug kit HCL65.

#### Compression Lugs 4

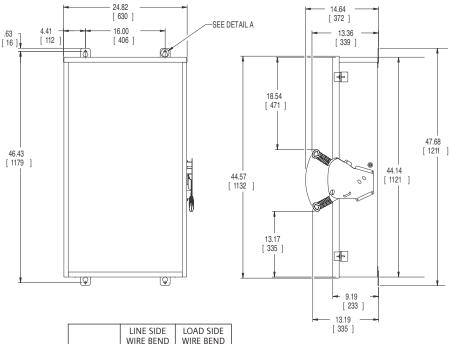
Wire	Burndy		Thomas-Betts		Ilsco	
Size	CU Only	CU/AL	CU Only	CU/AL	CU Only	CU/AL
2/0	YA26-N	YA26-A1	54160 54951BE			IACL-2/0 ACN-2/0
3/0	YA27-L Box YA27	YA27A3	54165-TB 54965BE		CRB-3/0 CRB-3/0L	IACL-3/0 ACN-3/0
4/0	YA28-L Box YA28	YA28A3	54170 54970BE	60150	CRB-4/0 CRB-4/0L	IACL-4/0 ACN-4/0
250 Kcmil	YA29-L Box YA29	YA29A1	54113 54913BE	61156 60156	CRA-250 CRA-250L	IACL-250 ACL-250
300 Kcmil	YA30-L YA30	YA30A1	54114 54914BE	61162 60162	CRA-300 CRA-300L	IACL-300 ACL-300
350 Kcmil	YA31-L YA31	YA31A1	54915BE	61165 60165	CRA-350 CRA-350L	IACL-350 ACL-350
400 Kcmil	YA32-N		54116 54916BE			
500 Kcmil	YA34-L6 YA34-N			61171		IACL-500

## **Dimension Drawing**





No knockouts in enclosures. Dimensions shown in inches and millimeters ( ). Dimension shown accurate to  $\pm\, 1\!\!/\!\! s$  inch.



LINE SIDE WIRE BEND WIRE BEND

Non-fused 17.35 (441) 16.48 (419)

Enclosure: 304 Stainless Steel .075 Thick (14 Gauge)